

Dear Client,

When an online account is created for you, you will receive the email below. Please open the email and follow the instructions in the body of the email.

Authentication Email

Welcome to (Your company name).

A client account has been created for you by an administrator. To access (your company name), you will need an isolved ID account.

If you already have an isolved ID established with this email address you can sign into isolved and access your new customer account immediately.

If you do not yet have an isolved ID account you will need to click the link below to complete your registration which will require you to enter a password and challenge question and answer.

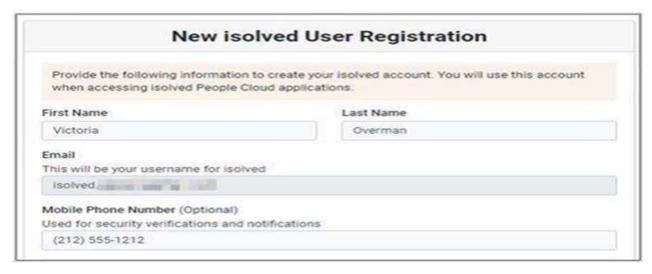
Click the following link to begin the registration process:

 $\frac{https://identity.myisolved.com/registration?ReturnUrl=https\%3a\%2f\%2fsolutionsforpayroll.myisolved.com\&email=Mpascarella\%40solutionsforpayrolla@40solutionsforpayrolla@$

(Your	Company	Name))
---	------	---------	-------	---

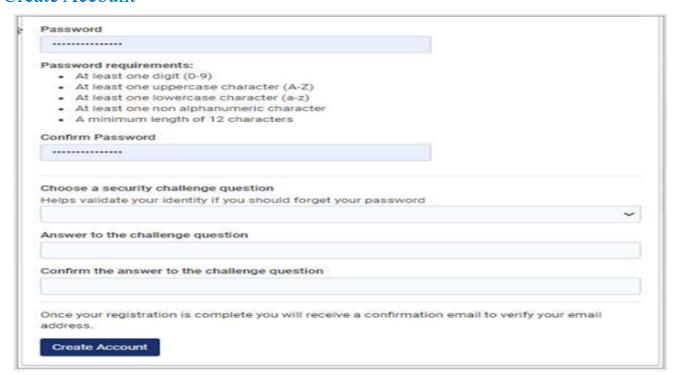


Account Setup



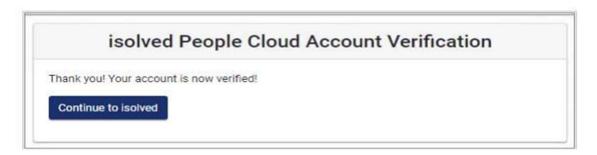
We advise that you do add a mobile phone number as this will give you two options of authenticating your account.

Create Account



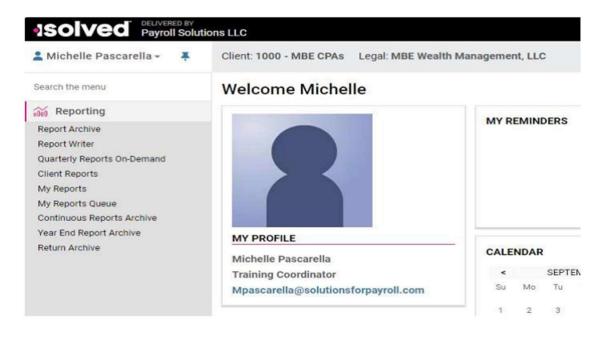


Continue to iSolved



URL https://solutionsforpayroll.myisolved.com

Client Landing Page



Michelle Pascarella - Product Client Trainer
Payroll Solutions

D: 601-539-1205

mpascarella@solutionsforpayroll.com